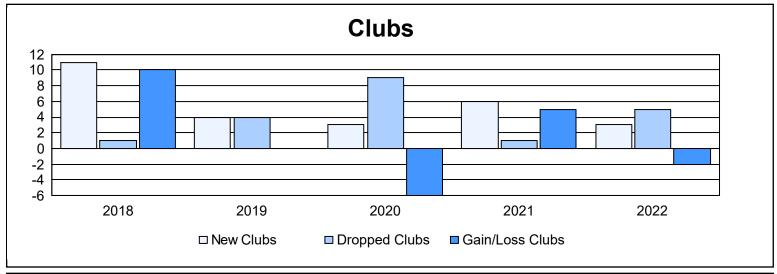
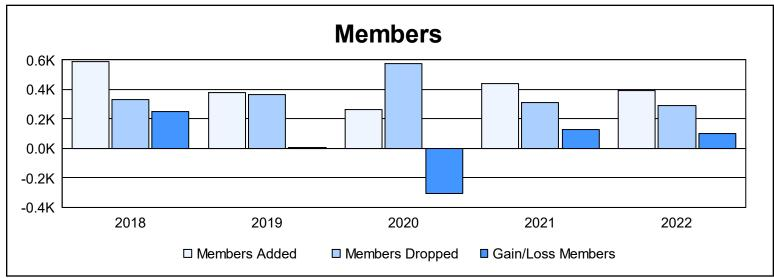
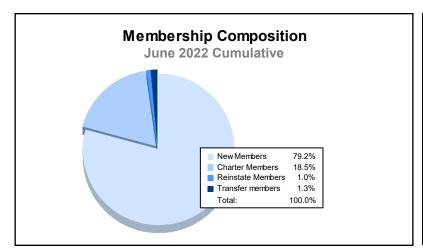
District 316 G

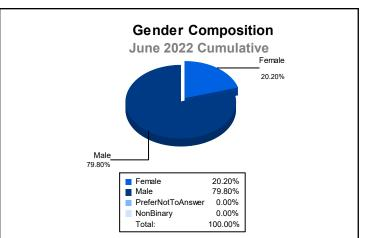
As of June 2022 Cumulative

| Year | New Clubs | Dropped Clubs | Gain/ Loss Clubs | New Members | Charter Members | Reinstate Members | Transfer Members | Total Member Added | Total Members Dropped | Gain/ Loss Members |
|-----------|--------------|------------------|------------------------|----------------|--------------------|----------------------|---------------------|--------------------------|-----------------------------|--------------------------|
| 2017-2018 | 11 | 1 | 10 | 291 | 265 | 29 | 2 | 587 | 335 | 252 |
| 2018-2019 | 4 | 4 | 0 | 250 | 108 | 17 | 1 | 376 | 368 | 8 |
| 2019-2020 | 3 | 9 | -6 | 142 | 88 | 32 | 5 | 267 | 576 | -309 |
| 2020-2021 | 6 | 1 | 5 | 284 | 139 | 8 | 8 | 439 | 311 | 128 |
| 2021-2022 | 3 | 5 | -2 | 313 | 73 | 4 | 5 | 395 | 294 | 101 |
| Average | 5 | 4 | 1 | 256 | 135 | 18 | 4 | 413 | 377 | 36 |









MBR0065 Page 2 of 2 3/8/2023 9:27:42AM